UNIT	COOLING TOWER		
MODEL #	AT 110-2I12	SCALE NTS	

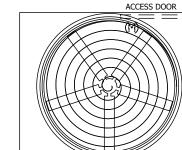
EVAPCO, INC. Evapeo

WG. #	T3TM1224-DRD-ST	REV.
ERIAL #		DATE 5/7/2024

NOTES:

- 1. (M)- FAN MOTOR LOCATION
- 2. HÉAVIEST SECTION IS UPPER SECTION
- 3. MPT DENOTES MALE PIPE THREAD FPT DENOTES FEMALE PIPE THREAD BFW DENOTES BEVELED FOR WELDING GVD DENOTES GROOVED FLG DENOTES FLANGE
- 4. +UNIT WEIGHT DOES NOT INCLUDE ACCESSORIES (SEE ACCESSORY DRAWINGS)
- 5. MAKE-UP WATER PRESSURE 20 psi MIN [137 kPa], 50 psi MAX [344 kPa]
- 6. 3/4" [19MM] DIA. MOUNTING HOLES. REFER TO RECOMENDED STEEL SUPPORT DRAWING.
- 7. DIMENSIONS LISTED AS FOLLOWS: ENGLISH FT-IN [METRIC] [mm]

FACE C

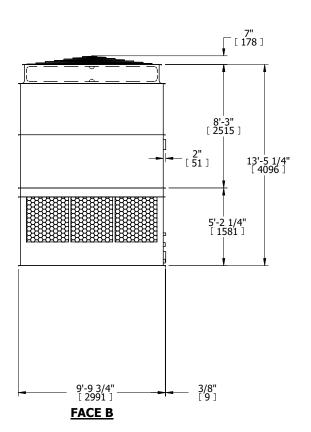


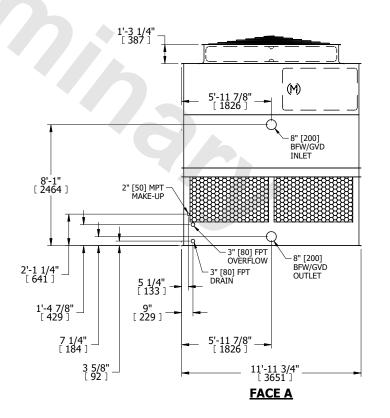
FACE B

PLAN VIEW

FACE D

FACE A





SHIPPING WEIGHT 11580 lbs+ [5255] kg+ HEAVIEST SECTION WEIGHT 4200 lbs+ [1910] kg+ NO. OF SHIPPING SECTIONS 2 DRAWN BY: JLG