UNIT	COOLING TOWER	
MODEL #	LPT-5112L	SCALE NTS

EVAPCO, INC. EVapco



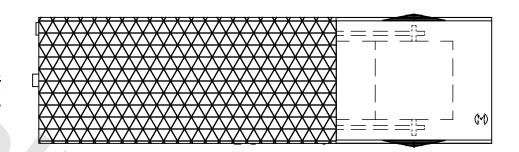
DWG. # REV. TV05122P-DRE-ST DATE 5/17/2024 SERIAL #

NOTES:

- 1. (M)- FAN MOTOR LOCATION
- 2. MPT DENOTES MALE PIPE THREAD FPT DENOTES FEMALE PIPE THREAD BFW DENOTES BEVELED FOR WELDING **GVD DENOTES GROOVED** FLG DENOTES FLANGE
- 3. + UNIT WEIGHT DOES NOT INCLUDE ACCESSORIES (SEE SEPARATE DRAWINGS FOR ACCESSORIES)
- 4. 3/4" DIA. MOUNTING HOLES. REFER TO RECOMMENDED STEEL SUPPORT DRAWING
- 5. MAKE-UP WATER PRESSURE-20 psi MIN, 50 psi MAX
- 6. DIMENSIONS LISTED AS FOLLOWS: **ENGLISH FT-IN** [METRIC] MM

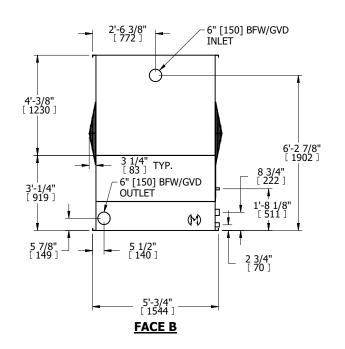
FACE C

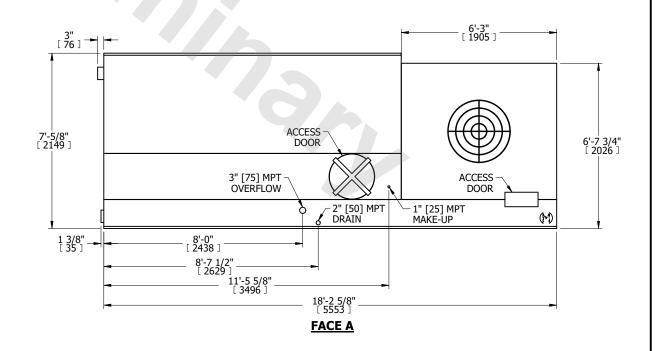
FACE B PLAN VIEW



FACE D

FACE A





SHIPPING WEIGHT

3440 lbs+ [1565] kg+

OPERATING WEIGHT

6990 lbs+ [3175] kg+

HEAVIEST SECTION WEIGHT

3440 lbs+ [1565] kg+

NO. OF SHIPPING SECTIONS

DRAWN BY: JLG